MRI Infant Warmer

Team "No Ice Ice Baby"

By Sara Jorgensen, Margaret Edman, Maggie Freking, Johanna Ellefson, Olivia P'ng



Presentation Overview

Problem Statement
Background
Product Design Specifications
Designs:

- The Tent
- The Sleeping Bag
- The Glamper

Design Matrix

Future Work
Potential Pitfalls
Acknowledgements
References



Problem Statement

- Pediatric Anesthesiologist, AFCH
- MRI Compatible Warming System
- Unable to Thermoregulate
- Current Devices and Economic Barriers



Background

- Heat loss
- Cardinal Health
 warming pad: loses heat
 too fast
- Plastic Bag: not actively heated
- Bair Hugger









Product Design Specifications Summary

- MRI compatibility
- Maintain temp of 36.5°C
 +/- 0.5°C
- Cannot increase surrounding temp over 22.0°C
- Allow insertion for accessory tubing
- Sterile/disposable

8" Head Shield



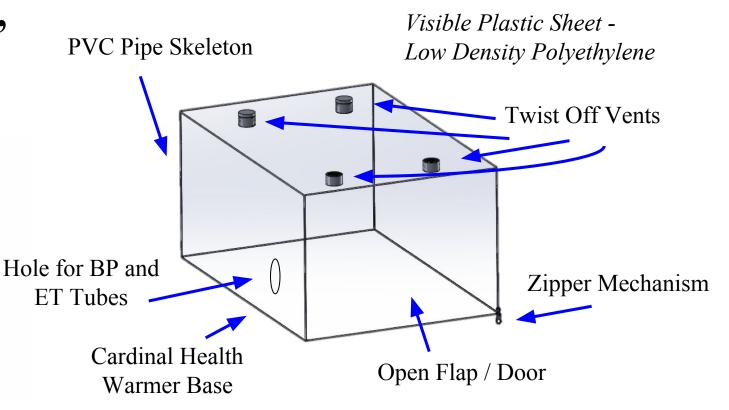
[6]



"The Tent"

Cardinal Health Warming Pad







"The Glamper"

Bair Hugger Heating Unit *not in MRI room



Detachable Top Lid Compatible Tubing Clipping Mechanism **Anesthetic Lines** Transportable Base

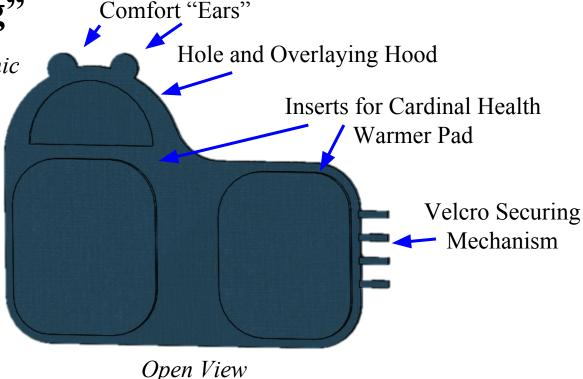
Visible Hard Plastic - Polycarbonate

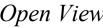


"The Sleeping Bag"

Cardinal Health Warmering Pad

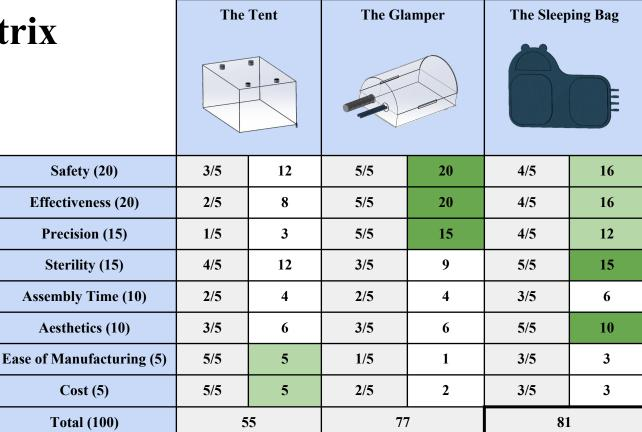








Design Matrix





Future Work

- Research materials
- Finalize design
- Prototyping and testing
 - Fabrication and testing protocol
 - Evaluation of cardinal health warming pad
- Fabricate and present final prototype



Potential Pitfalls

- Temperature specifications $(36.5^{\circ}C \pm 0.5^{\circ}C)$
- Fabrication
- Testing
 - MRI expenses
 - Having accurate results without a test subject



Acknowledgements



Dr. Puccinelli, Advisor



Dr. Peter M Popic, Client



References

- [1] A. Kurz and M. Tryba, "Safe patient warming," Warming is Important | Bair Hugger Safe Patient Warming. [Online]. Available: http://safepatientwarming.com/spw/warmingisimportant/index.html. [Accessed: 11-Sep-2018].
- [2] "Cardinal Health's Product Information website," mycardinalmsds.com. [Online]. Available: http://mycardinalmsds.com/Main. [Accessed: 05-Oct-2018].
- [3] "den32.JPG," Rick Wilking Photography. [Online]. Available: https://rickwilking.photoshelter.com/image/I0000Fz4rRn1H5wU. [Accessed: 05-Oct-2018].
- [4] L. Witt, N. Dennhardt, C. Eich, T. Mader, T. Fischer, A. Bräuer, and R. Sümpelmann, "Prevention of intraoperative hypothermia in neonates and infants: results of a prospective multicenter observational study with a new forced-air warming system with increased warm air flow," Pediatric Anesthesia, vol. 23, no. 6, pp. 469–474, Sep. 2013.
- [5] N. S. Mandel, J. L. Ramdial, and E. N. Marcus, "A second-degree burn after MRI," Cleveland Clinic Journal of Medicine, vol. 84, no. 5, pp. 348–349, Jan. 2017.
- [6] Radiological Society of North America, RSNA, and American College of Radiology, "Children's Pediatric Magnetic Resonance Imaging (MRI)," RadiologyInfo.org. [Online]. Available: https://www.radiologyinfo.org/en/info.cfm?pg=pediatric-mri. [Accessed: 05-Oct-2018].
- [7] T. Bergstrom, "The science behind patient warming and the benefits of normothermia," Infection Prevention News, 03-Sep-2015. [Online]. Available: http://infection-prevention-news.3m.com/the-science-behind-patient-warming-and-the-benefits-of-normothermia/. [Accessed: 11-Sep-2018].
- [8] "3M Bair Hugger Model 775 Warming Unit Certified Pre-Owned," MFI Medical Equipment, Inc.[Online]. Available: https://mfimedical.com/products/3m-bair-hugger-model-775-warming-unit. [Accessed: 05-Oct-2018].



Questions?

