# Endoscopic Spine Training Simulator

Client: Dr. Nathaniel Brooks Advisor: Walter Block

Yoon Cho - BPAG Austin Gavigan - BWIG Madison Hodgson - Co-Communicator Katarina Martinet - BSAC Sophia Nehs - Co-Communicator Shannon Sullivan - Leader





## Overview

- Problem statement
- Background
- Product Design specifications
- Designs and MAtrix
- Future Work





## Problem Statement

- Spine surgery becoming more commonplace
  - Discrepancies between standard procedure and client's
- Current Methods
  - smaller incisions than standard surgery
  - operation microscope and X-rays
- Problems
  - Low acuity in simulation environment
  - Accommodate surgeons' needs
  - Accessible as an open source platform





## Background



- Existing products ("SPINE MENTOR")
  - Extremely expensive
- Cannula placement (Yue)
  - The spinal needle test (Milad)

https://youtu.be/G-hbwVYg6z0 (3:00-3:30)







# Product Design Specifications

- Must be safe
- Box size = 8in x 8in x 12in
- No 3D printing must be low tech
- Focus on surgical tasks not the anatomy
- Mimic 3 Tasks:
  - 1. Targeting with the angled lens of endoscope
  - 2. Sweeping away tissue
  - 3. Poking holes through membranes
- BONUS: Lens extension off of cell phone





### Base Design

#### Boxes:

- Boxes made of plywood
- 8"x8"x12" for both boxes
- Comprehensive box may be longer

## Tools:

- Cannula
- Bevel
- Endoscope
- Surgical
  - Grabber/Grasper





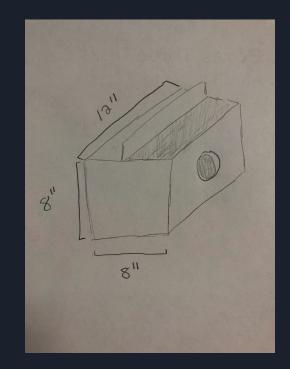
# Design 1 -One Box, Three Interchangeable Tasks

What's different:

- Interchangeable insides
- Singular box
- One entry point for endoscope

Benefits:

- Easy build
- Specificity
  - Cut down on cost





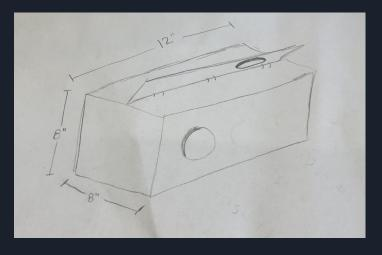
# Design 2 -One Box, Comprehensive Tasks

#### What's Different:

- Each opening allows all three tasks
- Hinged lid, used for easy access
- Surgeon has freedom of task choice

#### Benefits:

- All in one box
- Allows practice of a full surgery







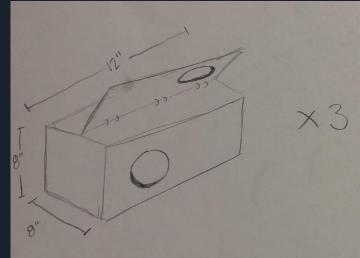
# Design 3 -Three Boxes, Separate Tasks

#### What's Different:

- Each box is specific to one task
- Two different entry points per box

#### Benefits:

- Box is customizable to surgeon needs
- Simple design, easy to replicate
- Allows focused practice







# Design Matrix

	Design	Interchangeable	Comprehensive	Seperate
Criteria (weight)				
Degree of Accuracy (30)		18	27	20
Ease of Construction (20)		17	12	18
Translatability (20)		13	10	15
Ease of Use (10)		7	9	9
Materials (10)		8	8	8
Time (10)		7	6	8
Total (100)		70	72	78



# Future Work

- Confirm our chosen design
- Formulate a design plan
- Begin initial fabrication
- Evaluate quality of product through testing
- Analyze prototype and possible improvements
- Implement reasonable enhancements





Acknowledgements

We would like to thank...

- Dr. Nathaniel Brooks
- Walter Block
- UW Health University Hospital
- UW Madison BME Department





#### References

Yue, James J., and William Long. "Full Endoscopic Spinal Surgery Techniques: Advancements, Indications, and Outcomes." *Current Neurology and Neuroscience Reports.*, U.S. National Library of Medicine, 2015, www.ncbi.nlm.nih.gov/pmc/articles/PMC4480053/.

Uniyal, Priyank, et al. "A New Progression Towards a Safer Anterior Percutaneous Endoscopic Cervical Discectomy: A Technical Report." *OMICS International*, OMICS International, 10 Aug. 2016, www.omicsonline.org/open-access/a-new-progression-towards-a-safer-anterior-percutaneous-endosc opic-cervical-discectomy-a-technical-report-2165-7939-1000329.php?aid=78246.

Milad, M P, and M F Terkildsen. "The Spinal Needle Test Effectively Measures Abdominal Wall Thickness before Cannula Placement at Laparoscopy." *Current Neurology and Neuroscience Reports.*, U.S. National Library of Medicine, Nov. 2002, www.ncbi.nlm.nih.gov/pubmed/12386366.

"SPINE MENTOR™." Simbionix, simbionix.com/simulators/spine-mentor/.

