

# Guidewire Organizer for Endovascular Catheter Procedures

Team Leader: Tatum Rubald

Communicator: Addison Dupies

BWIG: Serena Raval

**BSAC: Scottie Waterfield** 

**BSAC**: Alex Pudzisz


BPAG: Soniya Patel

Oct. 15, 2021

## Client & Advisor

#### Dr. Dai Yamanouchi

 Specialties: vascular and endovascular surgery



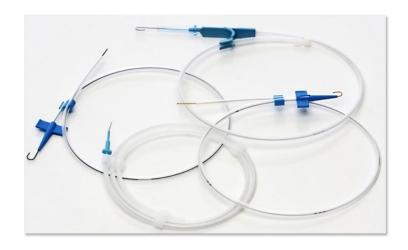
### Dr. Kip Ludwig

Leads the Ludwig Laboratory



### **Problem Statement**

- Surgeons must use multiple guidewires during a single procedure
- Guidewires are hard to manage
- Goal: hassle-free guidewire organizer that will increase procedure efficiency



## Background

### **Dispensing Tubing**

- Slowly pulled out and inserted into the patient
- Guidewire becomes tangled

### **Issues**

- Inefficient
- Unorganized

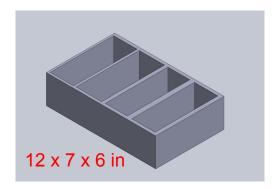




## Product Design Specifications

### **Physical and Operational Characteristics:**

- Two parts: (1) a divided crate to store (2) 4-5 wheels in which the guidewires will be placed.
- 11.8 inch diameter of each wheel
- Guidewire diameter sizes of 0.014 to 0.035 inches.
- Organized and unknotted when inserted and removed from the wheel
- Easy to load and remove
- Withstand heavy chemicals needed to sterilize medical tools in the operating room



## Competing designs

# Angio Assist Docking System

- Slots facilitate alignment and introduction of guidewires into catheters
- Three grooves sizes facilitate different guidewire sizes


### Teirstein Edge Device Organizer

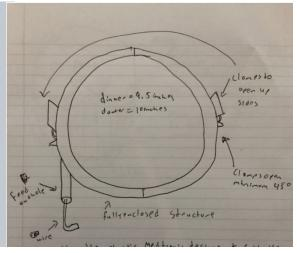
- Six friction fit slits secure guidewires and catheters
- Allows for controlled, micro movements of catheters and wires





## Design Ideas





#### **Magnetic Wheel**

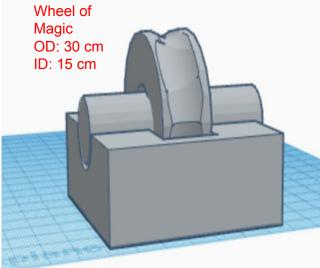
- Magnetized wheel
- concave lip on perimeter of wheel to hold guidewire
- Wire spooled around wheel

#### **Clamped Wheel**

- Primarily plastic, hollow encasing on perimeter
- Can be opened vertically for insertion of guidewire
- Small opening for guidewire access



## Design Ideas (cont.)



### **Wheel of Magic**

- Acts as spool for guidewire
- guidewire access through the bottom encasing surrounding wheel



### **Guidewire Hoop**

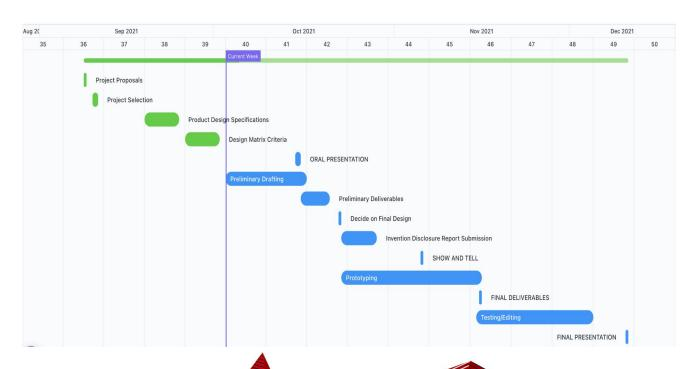
- Magnetic hoop with internal concavity
- encased externally
- Guidewire inserted in concave area along perimeter



# Design matrix

Design	Magnetic wheel		Burnell Strate of Clamped Wheel		Wheel of Magic		Guidewire Hoop	
Feasibility (30%)	4/5	24	3/5	18	4/5	24	5/5	30
Efficiency (25%)	3/5	15	4/5	20	2/5	10	5/5	25
Durability (20%)	3/5	12	3/5	12	3/5	12	4/5	16
Safety (10%)	5/5	10	5/5	10	5/5	10	5/5	10
Learning Curve (10%)	4/5	8	3/5	6	4/5	8	5/5	10
Cost (5%)	3/5	3	5/5	5	5/5	5	4/5	4
Total for each design:	72		71		69		95	

### **Future Work**



- Expectedpitfalls indesignprocess
- Quantitative Testing
- FDA
- MDR

## Acknowledgements

Special thanks to Dr. Kip Ludwig, PhD - Associate Professor of BME adjunct *faculty of Neurological Surgery*. Special thanks to Dr. Dai Yamanouchi, MD, PhD - Associate Professor *Division of Vascular Surgery*.

#### References

[1] Dr. D. Yamanouchi, "Client Meeting One," 17-Sep-2021.

[2] Angio Assist Docking System: "Interventional Accessories: US." *Teleflex*, Apr. 2018, teleflex.com/usa/en/product-areas/interventional/coronary-interventions/interventional-accessories/index.html.

[3] Teirstein Edge Device Organizer: "Interventional Accessories: US." *Teleflex*, Apr. 2018, teleflex.com/usa/en/product-areas/interventional/coronary-interventions/interventional-accessories/index.html.

11Serena