

CONTINUOUS MONITORING OF ASTHMA CONTROL

ABSTRACT

This project entails creating an efficient and accurate method of continuously monitoring asthma symptoms in severe asthmatic patients. Currently, the symptoms of an asthma exacerbation are not sensed by the patient until days after the exacerbation has begun. Delayed diagnosis of an exacerbation results in a delayed start to the patient's asthma action plan (AAP). This can mean extra trips to the clinic or hospital for something that was treatable at home only a few days prior. The implementation of a continuous asthma monitoring shirt will alert patients to begin their AAP before needing to make unnecessary trips to the hospital, thus saving a large portion of hospital resources that are being used on asthma related visits. Last semester, the team was able to create a working microphone that was able to distinguish between normal speaking and coughing. Now, the team has focused on expanding the system to two redesigned microphones incorporated into a chest band that are able to accurately distinguish between normal speaking and coughing using frequency ranges. This diagnostic technique can further be used to find each patient's unique range, and can also be expanded for different asthma symptoms, such as wheezing.

INTRODUCTION

Background:

- Chronic disease where bronchioles constricts
- Inflammation and mucus buildup [1], [2]
- Coughing, wheezing, shortness of breath, and chest tightness
- Increase in all asthma patients [3]
- Current methods:
- Spirometer
- Stethoscopes

Motivation:

- 26 million people, \$60 billion annually in the US [4]
- Top 10% have worse, more intense and frequent symptoms; Account for disproportionate amount of costs, hospital admissions, & emergency services [3]
- Symptoms might not be felt for up to 2 days-- can take up to a month to return to normal lung function
- The previous device contained one microphone and was not wearable

DESIGN CRITERIA

Performance:

- Make smaller, less bulky, and more ergonomic
- Use two microphones, make device wearable

Accuracy:

- Precisely collect lung sound data
- Distinguish from talking, movement, and ambient noise
- Determine frequency ranges for each sound

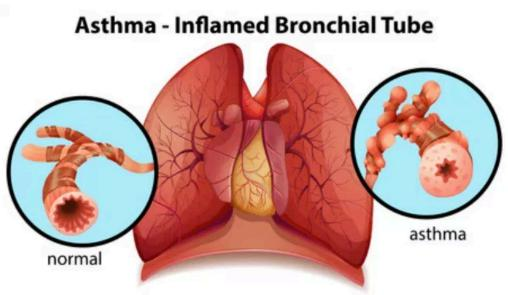
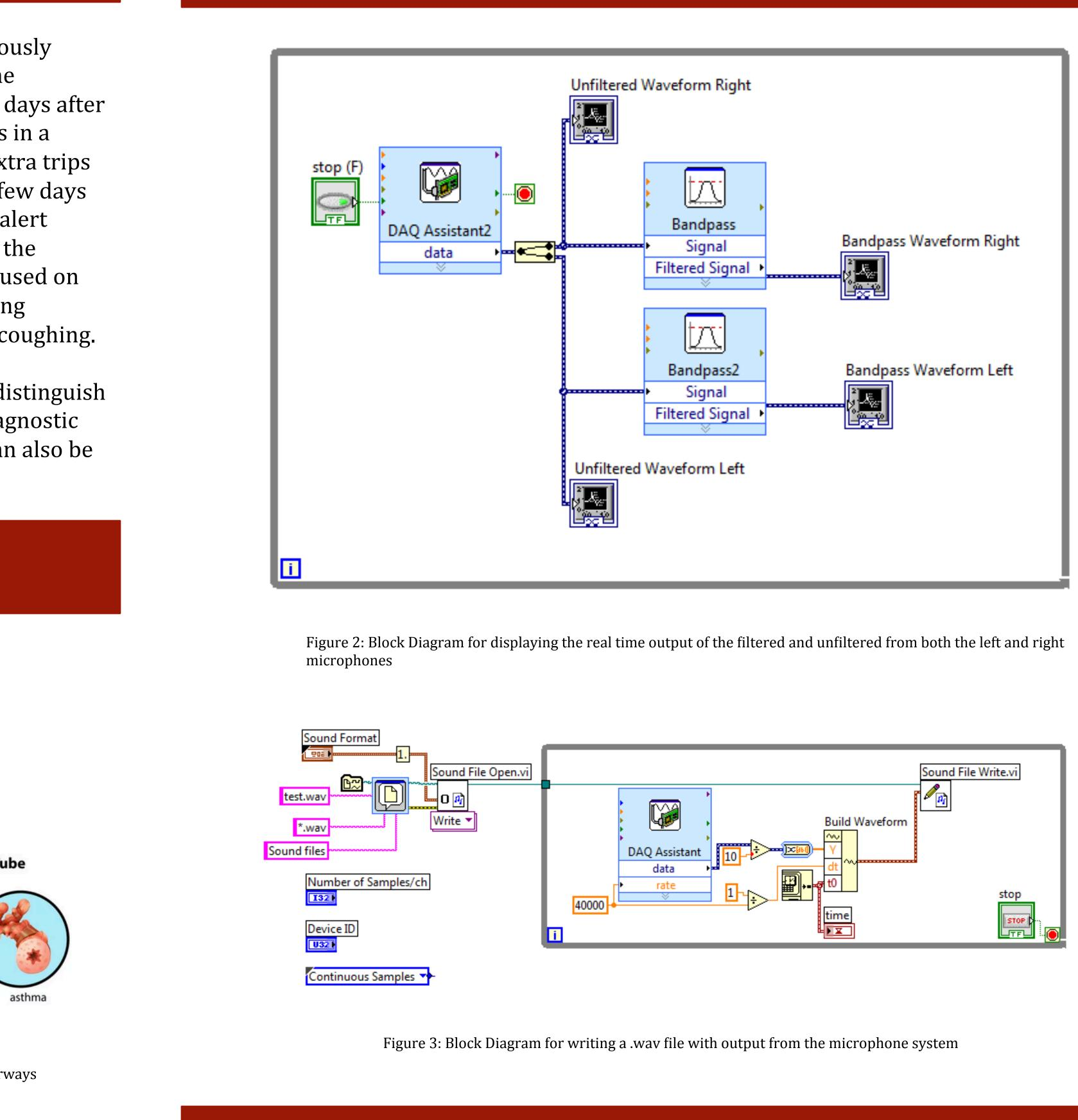


Figure 1: Normal vs Asthmatic airways

Luke DeZellar, Tim Lieb, and Kelsey Linsmeier **CLIENT: Dr. Sameer Mathur, MD, PhD ADVISOR: Professor Chris Brace, PhD**

FINAL DESIGN



RESULTS

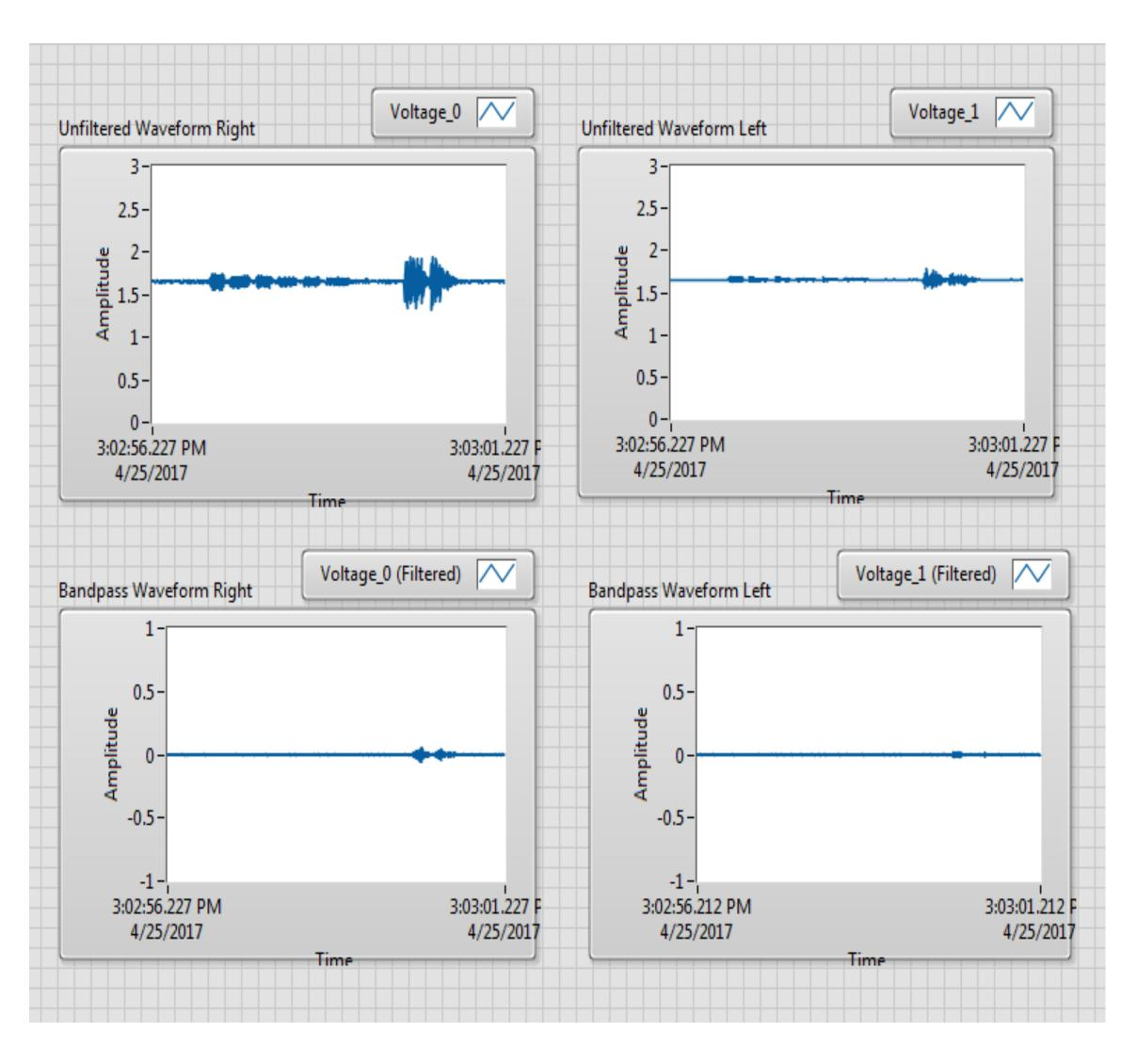
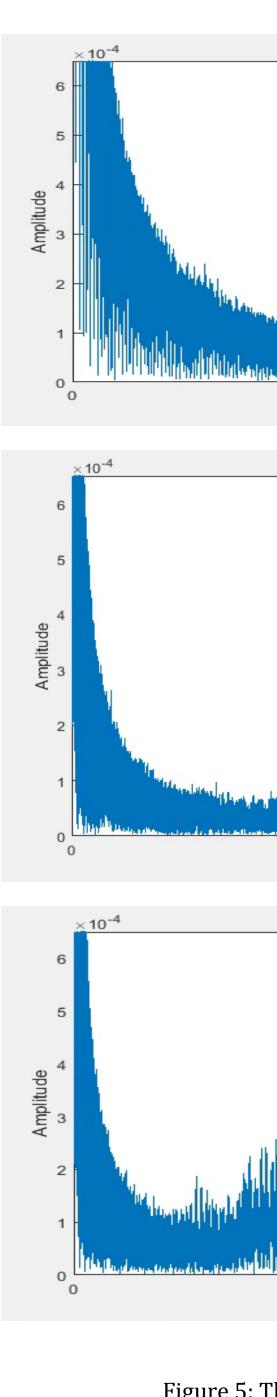


Figure 4: Front Panel from the block diagram in Figure 2. Showing the filtered and unfiltered outputs while the test subject is talking and coughing






- Repeat the process to isolate and detect wheezing • Test the device on asthmatics using the IRB protocol
- Integrate device into a shirt that can be worn long term
- Use Bluetooth for wireless monitoring, 24/7 monitoring
- Add resistor bands to measure lung volume/ function

ACKNOWLEDGEMENTS

- Professor Chris Brace, PhD • Dr. Sameer Mathur, MD, PhD • UW Biomedical Engineering Department
- Dr. Amit Nimunkar



	_			
1	Frequency v	s Amplitude	1	
				-
				-
				-
				_
4				
and the standard shirt stands	e den general ^{de} fels for fels for som en selfer som en se	anta anta di kacilaria	- 1 -	-
http://///	Anather of the third of the second	and a second	المراجع من المراجع الم من المراجع المر	
50	100	150	200	250
	Frequen	су (нz)		
	Frequency vs	Amplitude		
1				
				_
				-
				-
A. A. Miller				_
ALL				
50	100	150	200	250
50	Frequenc		200	250
Т	Frequency vs	Amplitude	T	
				-
				-
				_
				_
الدليل.				
h ha dh	dist.	1		-
	patter traile	La ann		
			Nothing the country of the state	a state as
	Water and the total and the second	due a deal and the little states of the same		

Figure 5: These graphs displays frequency results collected from a subject during breathing, talking, and coughing from top to bottom

Frequency (H

FUTURE WORK

REFERENCES

[1] Simon, Harvey MD, Zieve, David MD, (Nov 2012). Asthma in Adults. Available: http:// umm.edu/health/medical/reports/articles/asthma-in-adults [2] Kim, Harold, Mazza, Jorge, (Nov 2011). Allergy, Asthma, and Clinical Immunology. Available: https://aacijournal.biomedcentral.com/articles/10.1186/1710-1492-7-S1-S2 [3] S Holgate and R Polosa MD. (2006, Aug 26). The Mechanisms, Diagnosis, and Management of Severe Asthma in Adults [Online]. Available: http:// www.sciencedirect.com/science/article/pii/S014067360669288X [4] American College of Allergy, Asthma, and Immunity (2014). Asthma Information Overview [Online]. Available: http://acaai.org/asthma/about